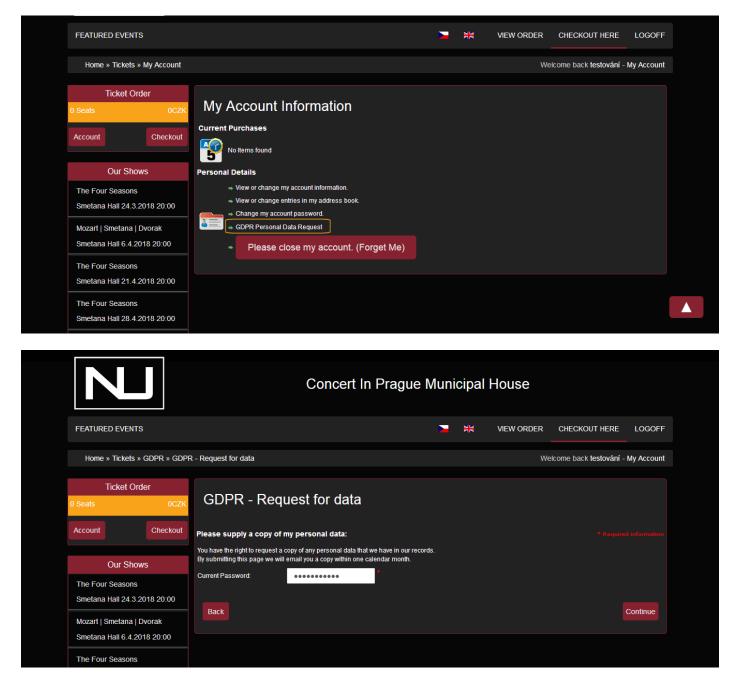
GDPR features and 'How it works' in osConcert ADMIN

Customer can LOG IN to their account (My Account)

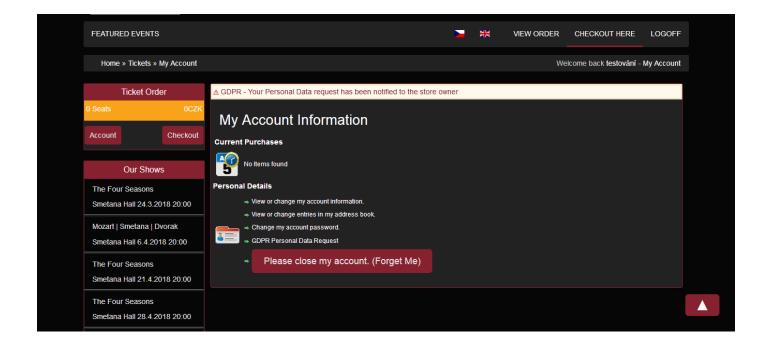
They have the right to REQUEST Personal Data that is held by your business.

By clicking GDPR Data Request a MESSAGE is sent to the Administrator.

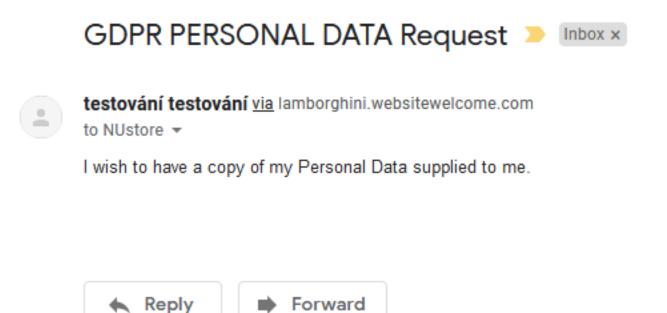
See screenshots below.



Admin is notified by email



ADMIN:



CUSTOMER:

GDPR PERSONAL DATA Request 🕨 Index ×

NUstore info@noveumeni.cz via lamborghini.websitewelcome.com

to me 👻

Your request for a Personal Data disclosure has been sent to the Store Owner



In Admin>Customers

The Customer Data Request is HIGHLIGHTED in red

A Customers	User: admin	Account Settings	Signout Help	Clear Seat Plan Cache	Front End	
Manage Customer	s					
Manage Customers						
Customers					Search	
	Box Office users here. Se e Users <mark>SEARCH= 999</mark> in		y will appear as red color in th	e list of customers below.		
+Create Customer						
Last Name	First Name Er	nail Address	Account Created	Last Modified		
testování	testování cy	/bergord@gmail.com	22-01-2019	22-01-2019		
▲ xradaj	xradaj xi	adaj@seznam.cz	17-01-2019	17-01-2019		
office	box w	ebmaster@osconcert.com	17-11-2015	17-11-2015		
		- h	17.11.0015			
s name	user w	ebmaster@cartzone.co.uk	17-11-2015	17-11-2015		
ls name	user w	ebmaster@cartzone.co.uk	1/-11-2015	17-11-2015		
Is name Customers	user w	edmaster@cartzone.co.uk	1/-11-2015	17-11-2015		
nunc		ebmaster@cartzone.co.uk	1/-11-2015	17-11-2015		
Customers		eomaster@cartzone.co.uk	1/-11-2015	17-11-2015		
Customers Create Customers		eomaster@cartzone.co.uk	1/-11-2015	17-11-2015		

The HIGHLIGHTED customer account is PERSONAL DATA REQUEST

Click **EXPORT GDPR Personal Data to CSV** and the data as a CSV file will be sent to the customer email.

Last Modified	
16-02-2019	🖺 💽 🗗 🏦 4>4 🤜
	վող

IMPORTANT: Click only once!....the data will be sent to the customer by email.

A Customers	User: a	dmin Account Settings	Signout Help	Clear Seat Plan Cache	Front End
Manage Custon	ners				
Manage Customers	+ Advance	ed			
Customers					Search
BOX OFFICE: Crea	te Box Office users he	re. Select Country=Box Officethey	will appear as red color in the	list of customers below.	
			win uppear as rea color in ale	not of customers below.	
+Create Customer					
Last Name	First Name	Email Address	Account Created	Last Modified	
testování	testování	cybergord@gmail.com	22-01-2019	16-02-2019	🖺 💽 📂 🏦 🗛 🦷
xradaj	xradaj	xradaj@seznam.cz	17-01-2019	17-01-2019	Export GDPR Personal Data to CS
office	box	webmaster@osconcert.com	17-11-2015	17-11-2015	
name	user	webmaster@cartzone.co.uk	17-11-2015	17-11-2015	
					4
	IPORTANT:	Click only once!t	ne data will be s	sent to the cus	tomer by email.
Customers					
Create	Customer				
	Manage Customers Manage Customers Customers BOX OFFICE: Creat BOX OFFICE: Creat Create Customer Last Name Lestováni xradaj office name Customers Create	Manage Customers Manage Customers Manage Customers BOX OFFICE: Create Box Office users here To show all Box Office Users SEARCH= 9 * Create Customer Last Name First Name testování testování xradaj xradaj office box name user IMPORTANT: Create Customer	Manage Customers Manage Customers Manage Customers Advanced Customers BOX OFFICE: Create Box Office users here, Select Country=Box Officethey To show all Box Office Users SEARCH= 999 in the search box above * Create Customer Last Name First Name Exectování cybergord@gmail.com xradaj xradaj xradaj xradaj@seznam.cz office box webmaster@osconcert.com name user webmaster@cartzone.co.uk IMPORTANT: Click only once!t Create Customer	Manage Customers Manage Customers + Advanced Customers BOX OFFICE: Create Box Office users here. Select Country=Box Officethey will appear as red color in the To show all Box Office Users SEARCH= 999 in the search box above * Create Customer Last Name First Name Email Address Account Created testování cybergord@gmail.com 22-01-2019 xradaj xradaj@seznam.cz 17-01-2019 office box webmaster@osconcert.com 17-11-2015 name user webmaster@cartzone.co.uk 17-11-2015 IMPORTANT: Click only once!the data will be second Create Customer	Manage Customers Manage Customers + Advanced Customers BOX OFFICE: Create Box Office users here. Select Country=Box Officethey will appear as red color in the list of customers below. To show all Box Office Users SEARCH= 999 in the search box above * Create Customer Last Name First Name Email Address Account Created Last Modified testování cybergord@gmail.com 22-01-2019 16-02-2019 xradaj xradaj xradaj@seznam.cz 17-01-2019 17-01-2019 office box webmaster@osconcert.com 17-11-2015 17-11-2015 name user webmaster@cartzone.co.uk 17-11-2015 17-11-2015 Customers Create Customer Create Customer

The HIGHLIGHT will disappear when the DATA has been sent!

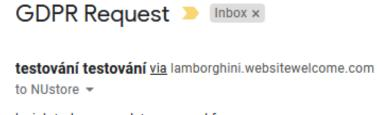
Your GDPR Data Request 😕 Inbox 🛪
NUstore via lamborghini.websitewelcome.com
to me 👻
Elimite France de La de casa Elimite de la de casa Elimite de casa de cas
 a more superior and superior an
Societti STI 1200
 So, dia ka-12 (2003) Yan So

When a customer chooses the right to be forgotten (close my account)

FEATURED EVENTS			ж	VIEW ORDER	CHECKOUT HERE	e login	
Home » Tickets » My Account					Wel	icome Guest	
Ticket Order 0 Seats 0CZK Sign In Checkout Our Shows The Four Seasons Smetana Hall 24.3.2018 20:00	My Account Information Current Purchases Wo Items found Personal Details • View or change my account information. • View or change entries in my address book.						
Mozart Smetana Dvorak Smetana Hall 6.4.2018 20:00 The Four Seasons Smetana Hall 21.4.2018 20:00	Change my account password. GDPR Personal Data Request Please close my account. (Forget Me)]					
The Four Seasons Smetana Hall 28.4.2018 20:00							
N	Concert In Prague Mu	inici	pal H	louse			
FEATURED EVENTS	2	7	JK.	VIEW ORDER	CHECKOUT HERE	LOGOFF	
Home » Tickets » GDPR » GDPF	R - Right to be forgotten			Wek	come back testování -	My Account	
Ticket Order 0 Seats 0 CZK	GDPR - Right to be forgotten						
Account Checkout	Please delete all my data You have the right to request that all your personal data is removed from our records.						
Our Shows The Four Seasons	By submitting this page we will do so. This means that neither you, nor us, will have any access to any of your orders and/or tio Please ensure you have made your own records of any data that you may wish to acces Current Password:		future.				
Smetana Hall 24.3.2018 20:00 Mozart Smetana Dvorak Smetana Hall 6.4.2018 20:00	Back					Continue	

When a customer requests the right to be forgotten (Please Close My Account) the customer will simply be BLOCKED immediately

An email will be sent to the Administrator



I wish to have my data removed from your server



Admin also has the ability to Block and Unblock Accounts in Admin>Customers

The customer will be highlighted in YELLOW when a request to close the account is received in the Admin>Customers.

Please see the screenshots below

	A Customers	User: admi	n Account Settings	Signout Help	Clear Seat Plan Cache	Front End
	Manage Custome	rs				
CARTZONE	Manage Customers					
Quick Links	Customers					Search
QUICK LINKS		Pox Office users here	Select Country=Box Officethey	will appear as red color in	the list of sustamors below	
DISCOUNTS		ce Users SEARCH= 999		will appear as rea color in	the list of customers below.	
COUPONS	+Create Customer					
 Tools	Last Name	First Name	Email Address	Account Create	ed Last Modified	
SETTINGS	testování	testování	cybergord@gmail.com	22-01-2019	16-02-2019	
Menus Orders	^ xradaj	xradaj	xradaj@seznam.cz	17-01-2019	17-01-2019	
Customers	office	box	webmaster@osconcert.com	17-11-2015	17-11-2015	
Concert Details	name	user	webmaster@cartzone.co.uk	17-11-2015	17-11-2015	
Products						
CMS	Customers					
Marketing	Create Cu	istemor				
Payment Shop Settings	2 IRIRI	istomer				
Reports	ee artumaa					
My Account	Outeur					
Seatolan Channels	Orders					

Admin>Customer>Edit

options	
Newsletter	
Customers Groups	Default v
Customers Discount	+ 🗸 %
Block this Customer	
VIP Customer	
Suspend From	eg. dd-mm-yyyy
Resume From	eg. dd-mm-yyyy

Admin will decide when they want to DELETE customer....

Because customer records must be retained for TAX purpose while there is concert activity